



### **Dual-Band Portable Raman Spectrometer**

**ATR3200** 

### **Features**

- Dual bands: 532, 633, 785, 1064nm (optional dual wavelengths combination);
- High sensitivity, SNR>3000:1
- High Stability
- Hamamatscu CCD, excellent performance;
- High performance spectrometer
- USB2.0 connect to PC

### **Application**

- Scientific Research
- Biology Science
- Forensic Science
- Material Science
- Medical Immunology
- Agriculture and food identification
- Water Pollution analysis
- Gemstones and inorganic mineral
- Environment Science

### **Description**

In many cases in lab is uncertain of wavelengths better for their application, ATR3200 dual-band Raman spectrometer integrate two wavelengths laser sources to detect small sample. It requires no contact, no treatment to make an undestructive detect. This instrument has advantages of high performance-to-ratio, smart size can detect liquids, including fabrics, biology, alcoholics, crystals etc.

ATR3200 built-in 532nm, 633nm, 785nm Raman spectrometers, all of them employs cooled high sensitivity Raman signal enhanced CCD, high efficient Raman probe with a laser power up to 600mW narrow linewidth lasers, combined with high reliable optical design, circuit design, structure design, detect result is very stable, and super SNR.

ATR3200 built in 1064 Raman, employs ultra high cooled semi-conductor lasers, 2nd class cooled ultra high sensitivity InGaAs linear array CCD. As a result, with high performance, high sensitivity can fit to scientific research, medical instrument industry.





### 1.1 Order guidance

ATR3200-785+1064	785+1064	500	200 ~ 3500	3 ~ 8
		500	200 ~ 2600	7 ~ 15
ATR3200-532+633	532+633	100	200 ~ 3700	5 ~ 12
		50	200 ~ 3800	6~11
ATR3200-532+1064	532+1064	100	200 ~ 3700	5 ~ 12
		500	200 ~ 2600	7 ~ 15
ATR3200-532+785	532+785	100	200 ~ 3700	5 ~ 12
		500	200 ~ 3500	3 ~ 8
ATR3200-633+1064	633+1064	50	200 ~ 3800	6~11
		500	200 ~ 2600	7 ~ 15

Book 1 ATR3200TW Built-in Raman Spectrometer Performance Parameters

Excitation	Excitation/nm	Power /mW	Wavenumber/cm <sup>-1</sup>	Resolution/cm <sup>-1</sup>	
532 nm	532	100	200 ~ 3700	5 ~ 12	
633 nm	633	80	200 ~ 3800	6 ~ 11	
785 nm		500	250 ~ 2700	3~6	
	785		200 ~ 3500	4~8	
			200 ~ 4200	5 ~ 10	
1064 nm	1064	500	200 ~ 2600	7 ~ 15	
Optional other wavelengths					

In many cases in lab is uncertain of wavelengths can better fit for their applications, such as 532nm, 785nm, 1064nm have their own characteristics:

Excitation	Advantage	Disadvantage	
532nm	High excitation efficiency, short detect time	Greatly disturbed by fluorescence	
1064nm	Fluorescence Resistance	High cost, low laser excitation efficiency, long detect time	
785nm	High comprehensive, low cost, high excitation efficiency		





### 1.2 Technical parameters

Types	ATR3200-532nm	ATR3200-633nm	ATR3200-785nm	ATR3200-830nm	ATR3200-1064nm
Interface	USB 2.0	USB 2.0	USB 2.0	USB 2.0	USB 2.0
Integration Time	1ms - 120s	1ms -64s	4ms - 120s	4ms - 120s	4ms - 120s
Power Voltage	AC 220V(+/-5%)	AC 220V(+/-5%)	AC 220V(+/-5%)	AC 220V(+/-5%)	AC 220V(+/-5%)
Working Temperature	-10~40 °C	-10~40 °C	-10~40 °C	-25~50 °C	-10~40 °C
Working Humidity	< 95%	< 95%	< 95%	< 95%	< 95%
Size (L*W*H) (mm)	800*500*300	800*500*300	800*500*300	800*500*300	800*500*300
Channels No.	100	100	100	100	100
Rail Accuracy	0.625μm	0.625μm	0.625μm	0.625μm	0.625μm
Weight	27 Kg	26 Kg	25Kg	25 Kg	27Kg
Reliability					
Spectral Stability	$\sigma/\mu < 0.5\%$ (COT 8 hours)	$\sigma/\mu < 0.5\%$ (COT 8 hours)			
Temp Stability	shift ≤ 1 cm <sup>-1</sup> (10-40 °C)	Shift ≤1 cm <sup>-1</sup> (10-40 °C)			
Spectral intensity change (in 5 ~ 40 °C)	<±5%	<±5%	<±5%	<±5%	<±5%
Optical parameters					
SNR	>1500:1	>3000:1	>3000:1	>3000:1	>3000:1
Detector					
Models	High sensitivity Cooled CCD	High sensitivity Cooled CCD	High sensitivity Cooled CCD	High sensitivity Cooled CCD, Raman signal enhanced back-thinned CCD	High sensitivity 512 pixels InGaAs detector
Detector cooled Temp	-10 °C	-10 °C	-10 °C	-10 °C	-20 °C
Detector Range	200-1100 nm	200-1100 nm	200-1100 nm	200-1180 nm	900-1700 nm



-31122						
Dynamic Range	50000: 1	10000: 1	50000: 1	30000: 1	80000: 1	
Excitation						
Central Wavelengths	532nm±0.5nm	633nm±0.5nm	785nm±0.5nm	830 nm±0.5nm	1064±0.5nm	
PWHM	≤ 0.1 nm	≤ 0.1 nm	0.08 nm	0.1 nm	0.1 nm	
Max. Power	≥100 mW	≥100 mW	≥500 mW	≥500 mW	≥500 mW	
Power Stability	$\sigma/\mu < \pm 0.5\%$	σ/μ <±0.5%	σ/μ <±0.2%	σ/μ <±0.2%	σ/μ <±0.2%	
Raman Probe						
Working Distance	6 mm	6 mm	6 mm	6 mm	6 mm	
OD	OD>8	OD>8	OD>8	OD>8	OD>8	
NA	0.3	0.3	0.3	0.3	0.3	
Aperture	7mm	7mm	7mm	7mm	7mm	
Operation System	Android					
Interface			WIFI, 4G (optional)	)		
System parame	eters					
Interface			USB 2.0			
Operation Mode		Touch screen, PC				
Power supply		110V-220V, 0.5A				
Integration Time	4ms - 120s					
Power Voltage	DC 19V(+/-5%)					
Power	Max. Power: 50W					
Working Temp.	-10~50 °C					
Working Humidity	< 95%					
Size (L*W*H)	350(d) x 296(w) x 172(h) mm					
Weight	12 Kg					





### 1.3 Application



#### Chemical

- Material come in/out test and certification
- online detect of in-process analysis technology
- Analyze physics/chemistry performance relative relationship (Molecular mass, Viscosity, glass transition Temp. etc)
- Petrol product identification and analysis
- Resin, petrol chemical products, daily products identification



#### Biology

- In-situ, tissue cells non-contact detect, nondestructive, free sample preparation.
- Chemical imaging of internal cell
- Lipid content of Biofuel
- Detect bacterial
- SERS of low energy organism



### Land safety defense

- IED/HME explosives detect
- Unknown materials
- Forensic analysis
- Border patrol and check



#### **Pharmacy**

- Drugs polymorph/solvent detect and classification
- Drugs crystals identification
- Tablets, capsule, liquid content analysis
- Additives and excipients quality guarantee and control
- Fast analysis tool of high throughput screen



#### **Evident Identification**

- Non-destructive, safe drugs and tranquilizer identification, save evidences
- Explosives identification
- Forensic identification analysis, including fibers, hairs, pigment, ink, fiber fabrics
- Toxic solvent identification





### Food Safety and Agriculture

- Gutter oil detects
- Pesticide residues
- Food additives
- Port of entry check
- Pesticide & Herbicide
- Wetland check
- Bacteria pollution



#### Geology

- Nondestructive identification geological materials
- Fake gemstones
- Identify minerals and gemstones origins
- Evaluate mining prospect and change minerals



#### Semi-conductor and thin-film

- Wafer defect check
- Thin-film coating
- Online process
- Quality safety and control

### 1.4 Attachment





Fig 1 Liquid sample cell (similar to Thermo)







Fig 2 Liquid sample cell (Liquid chromatogram bottle, micro) (optional)



Fig 3 Gun-type Raman probe (Optional)



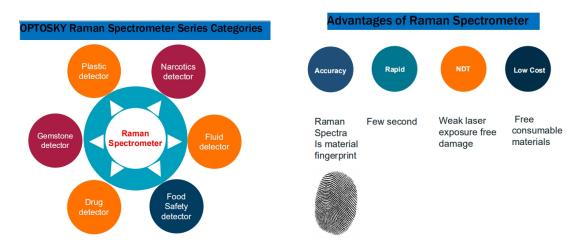
Fig 4 XY probe holder (solid & powder) (optional)



Fig 13 Long distance (2meters) Fiber Raman probe (Optional)



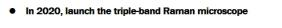
## **Application & Advantages**

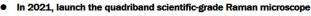


1 Raman Application & Advantages

## 3 Optosky Raman Technology Milestones

# **Raman Spectrometer Technology** Focus on developing Raman spectrometer for 20-year. China National Standards drafter of Raman spectrometer In 2016 launch the first generation handheld Raman spectrometer, In 2017 launch the dual-band Raman spectrometer







Originate in Chinese Academic of Science University and Xiamen University



2 Optosky Raman Spectrometer Milestones





## 4 Raman Spectrometers Family



3 Raman Models Selection

## 5 Company Profile

Optosky company is a first-class spectroscopy solution provider, with the headquarter locates in the 7<sup>th</sup> floor of the research institute of the Chinese Academic of Science at an area of 2500 square meter in Xiamen city where successfully held the international 9<sup>th</sup> BRICK summit in 2017. The subsidiary company locates in Wuhu city with an area of 2035 square meters.

The company founder Dr.Hongfei,Liu graduated Docter degree from the Chinese Academic of Science and postdoctoral degree from Xiamen University, by integrating both of top Universities' spectroscopy technology background into Optosky company aiming at developing the leading spectroscopy equipment in the world.

The company bases on unique technologies of Optomechatronics, Spectroscopy Analysis, Process Weak Optical and Electrical Signals, Cloud Computing, and have been developed wide products line of the competitive Raman spectroscopy instruments, micro spectrometer, hyperspectral imager, field spectroradiometer, fluorescence spectroscopy, LIBS etc. Driven by advanced technologies and products, Optosky brand has been well-known to customers all over the world.



Optosky company base on technology innovation, market-driven direction, customer first, provides first-class products and services, and one-stop solutions to many fortune 500 companies in many industries. The company received praise from different industry companies, as well as many innovative intellectual properties, software copyright, qualification certification, and winner awards over hundred numbers.

Optosky receives top class A introduced the high-tech company to international Xiamen city, the national high-tech and new innovative technology company award. The founder Dr.Hongfei Liu receives the innovation talent award by the ministry of science and technology.

The company is currently conducting the exclusive project of major industrialization national oceanic administration with a total fund of five million us dollars. The company in charge of drafting national industry standard of VNIR and SWNIR Field Spectroradiometer, and six national standard drafters, including China National Standard Drafter for Hazmat detector based on Raman spectroscopy, China National Standard Drafter for Buoy-type Monitor eco-environment, China National Standard Drafter for water quality monitor in the unmanned boat, China National Standards drafter for online water quality monitor by spectroscopy, China National Standard Drafter for UV-absorbent measure fabrics.

The company has over 70 IPs and over 20 innovative patents.

The company received ISO9001:2015 certification, CE certification, Police Administration Certification, FDA approval compliant, IQOQPQ compliant.




Figure 1 Optosky (Xiamen) Photonics Inc. Company Headquarter



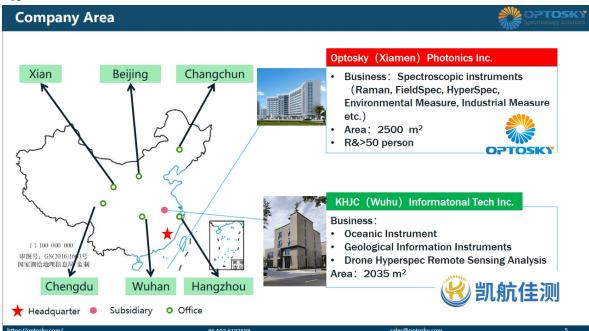


Figure 2 Optosky Company Area



Figure 3 Oversea Market Shares





Figure 4 Optosky Chair and Draft National Standards Lists.



Figure 5 Qualification

**12** 



### Informationization & Industrilization Fusion Management System

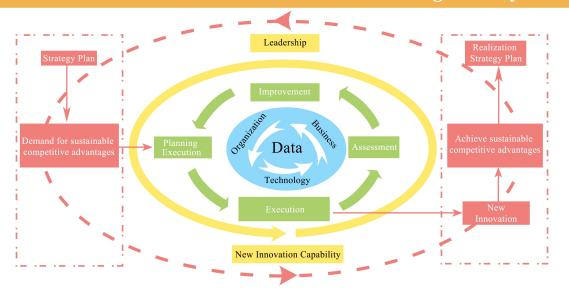


Figure 6 GB/T 23001 Informationization & Industrilization Fusion Management System



Figure 7 Optosky's Co-founder\_Dr. Hongfei Liu



### **Category & Application**



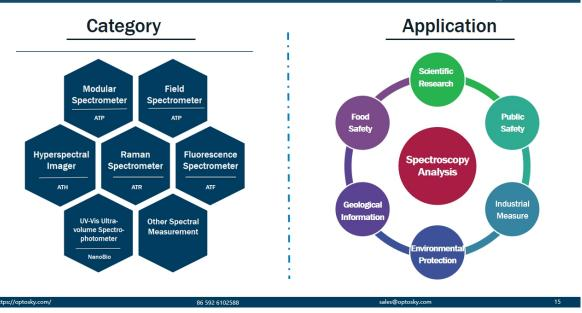


Figure 8 Category & Application




Figure 9 Model Name Rule

**14**